Contents

Foreword	5
Chapter 1: The Language of Algebra	
Introduction	6
The Order of Operations	11
Expressions and Equations	15
Properties of the Four Operations	18
Simplifying Expressions	22
Growing Patterns 1	26
The Distributive Property	29
Chapter 1 Review	34
Chapter 2: Integers	
Introduction	36
Integers	41
Addition and Subtraction on the Number Line	45
Addition of Integers	49
Subtraction of Integers	52
	56
Adding or Subtracting Several Integers Distance and More Practice	50 58
	62
Multiplying Integers Dividing Integers	67
Negative Fractions	69
The Order of Operations	73
Chapter 2 Mixed Review	75
Chapter 2 Review	77
Chapter 3: Solving One–Step Equations	
Introduction	80
Solving Equations	82
Addition and Subtraction Equations	89
Multiplication and Division Equations	93

Word Problems	97
Constant Speed	100
Chapter 3 Mixed Review	107
Chapter 3 Review	110
Chapter 4: Rational Numbers	
Introduction	112
Rational Numbers	116
Adding and Subtracting Rational Numbers	124
Multiply and Divide Rational Numbers 1	130
Multiply and Divide Rational Numbers 2	134
Many Operations with Rational Numbers	141
Scientific Notation	145
Equations with Fractions	148
Equations with Decimals	153
Chapter 4 Mixed Review	156
Chapter 4 Review	158
Chapter 5: Equations and Inequalities	
Introduction	163
Two-Step Equations	168
Two-Step Equations: Practice	173
Growing Patterns 2	177
A Variable on Both Sides	181
Some Problem Solving	187
Using the Distributive Property	190
Word Problems	196
Inequalities	199
Word Problems and Inequalities	204
Graphing	206
An Introduction to Slope	210
Speed, Time and Distance	215
Chapter 5 Mixed Review	220
Chapter 5 Review	223

Foreword

Math Mammoth Grade 7 comprises a complete math curriculum for the seventh grade mathematics studies. This is a pre-algebra course, so students can continue to an algebra 1 curriculum after studying this.

The curriculum meets and actually exceeds the Common Core Standards (CCS) for grade 7. The two major areas where it exceeds those standards are linear equations (chapter 5) and the Pythagorean Theorem (chapter 9). Linear equations are covered in more depth than the CCS requires, and the Pythagorean Theorem belongs to grade 8 in the CCS. You can access a document detailing the alignment information either on the Math Mammoth website or in the download version of this curriculum.

The main areas of study in Math Mammoth Grade 7 are:

- The basics of algebra (expressions, equations, inequalities, graphing);
- Integers;
- Ratios, proportions, and percent;
- Geometry;
- Probability and statistics.

This book, 7-A, covers the language of algebra (chapter 1), integers (chapter 2), one-step equations (chapter 3), rational numbers (chapter 4), and equations and inequalities (chapter 5). The rest of the topics are covered in the 7-B worktext

Some important points to keep in mind when using the curriculum:

• The two books (parts A and B) are like a "framework", but you still have a lot of liberty in planning your student's studies. The five chapters in part 7-A are best studied in the order presented. However, you can study the chapters on geometry, probability, and statistics at most any point during the year. The chapters on ratios & proportions and percent (in part 7-B) are best left until the student has learned to solve one-step equations (in chapter 3).

Math Mammoth is mastery-based, which means it concentrates on a few major topics at a time, in order to study them in depth. However, you can still use it in a *spiral* manner, if you prefer. Simply have your student study in 2-3 chapters simultaneously. This type of flexible use of the curriculum enables you to truly individualize the instruction for the student.

- Don't automatically assign all the exercises. Use your judgment, trying to assign just enough for your student's needs. You can use the skipped exercises later for review. For most students, I recommend to start out by assigning about half of the available exercises. Adjust as necessary.
- For review, the curriculum includes a worksheet maker (Internet access required), mixed review lessons, additional cumulative review lessons, and the word problems continually require usage of past concepts. Please see more information about review (and other topics) in the FAQ at https://www.mathmammoth.com/faq-lightblue.php

I heartily recommend that you view the full user guide for your grade level, available at https://www.mathmammoth.com/userguides/

Lastly, you can find free videos matched to the curriculum at https://www.mathmammoth.com/videos/

I wish you success in teaching math!

Maria Miller, the author

Chapter 1: The Language of Algebra Introduction

In the first chapter of *Math Mammoth Grade* 7 we review all of the sixth grade algebra topics and also study some basic properties of the operations.

The main topics are the order of operations, expressions, and simplifying expressions in several different ways. The main principles are explained and practiced both with visual models and in abstract form, and the lessons contain varying practice problems that approach the concepts from various angles.

This chapter is like an introduction that lays a foundation for the rest of the year. For example, when we study integers in the next chapter, students will once again simplify expressions, just with negative numbers. Then when we study equations in chapters 3 and 5, students will again simplify expressions, use the distributive property, and solve equations.

Please note that it is not recommended to assign all the exercises by default. Use your judgment, and strive to vary the number of assigned exercises according to the student's needs. See the user guide at https://www.mathmammoth.com/userguides/ for some further thoughts on using and pacing the curriculum.

You can find matching videos for topics in this chapter at https://www.mathmammoth.com/videos/ (choose grade 7).

The Lessons in Chapter 1

page	span
11	4 pages
15	3 pages
18	4 pages
22	4 pages
26	3 pages
29	5 pages
34	2 pages
	11 15 18 22 26 29

Helpful Resources on the Internet

ORDER OF OPERATIONS

Otter Rush

Practice exponents in this otter-themed math game.

http://www.mathplayground.com/ASB Otter Rush.html

Exponents Jeopardy Game

Practice evaluating exponents, equations with exponents, and exponents with fractional bases in this interactive Jeopardy-style game.

http://www.math-play.com/Exponents-Jeopardy/exponents-jeopardy-math-game.html

Choose A Math Operation

Choose the mathematical operation(s) so that the number sentence is true. Practice the role of zero and one in basic operations or operations with negative numbers. Helps develop number sense and logical thinking. http://www.homeschoolmath.net/operation-game.php

Order of Operations Quiz

A 10-question online quiz that includes two different operations and possibly parentheses in each question. You can also modify the quiz parameters yourself.

http://www.thatquiz.org/tq-1/?-j8f-lk-p0

The Order of Operations Millionaire

Answer multiple-choice questions that have to do with the order of operations, and win a million. Can be played alone or in two teams.

http://www.math-play.com/Order-of-Operations-Millionaire/order-of-operations-millionaire.html

Exploring Order of Operations (Object Interactive)

The program shows an expression, and you click on the correct operation (either +, -, \times , \div or exponent) to be done first. The program then solves that operation, and you click on the *next* operation to be performed, *etc.*, until it is solved. Lastly, the resource includes a game where you click on the falling blocks in the sequence that the order of operations would dictate.

http://www.learnalberta.ca/content/mejhm/html/object interactives/order of operations/use it.html

Make 24 Game

Arrange the number cards, the operation symbols, and the parentheses, so that the expression will make 24. http://www.mathplayground.com/make_24.html

Order of Operations Practice

A simple online quiz of 10 questions. Uses parentheses and the four operations. http://www.onlinemathlearning.com/order-of-operations-practice.html

WRITING EXPRESSIONS

Algebraic Symbolism Matching Game

Match each verbal statement with its algebraic expression.

http://www.quia.com/mc/319817.html

Who Wants to Be a Hundredaire?

Try to work your way up to \$100 by responding correctly to multiple-choice questions about algebraic expressions. http://www.math-play.com/Algebraic-Expressions-Millionaire/algebraic-expressions-millionaire-game.html

Equivalent Algebraic Expressions

Practice determining whether or not two algebraic expressions are equivalent by manipulating the expressions.

These problems require you to combine like terms and apply the distributive property.

https://www.khanacademy.org/math/algebra-basics/alg-basics-algebraic-expressions/alg-basics-equivalent-expressions/e/equivalent-forms-of-expressions-1

Visual Patterns

Click on the pattern to see a larger image and the answer to step 43. Can you solve the equation? http://www.visualpatterns.org/

Expressions and Variables Quiz

Choose an equation to match the word problem or situation.

http://www.softschools.com/quizzes/math/expressions and variables/quiz815.html

Translating Words to Algebraic Expressions

Match the correct math expression with the corresponding English phrase, such as "7 less than a number". You can do this activity either as a matching game or as a concentration game.

https://www.quia.com/jg/1452190.html

Rags to Riches - Verbal and Algebraic Expressions

Translate between verbal and algebraic expressions in this quest for fame and fortune.

http://www.quia.com/rr/520475.html

Algebra Noodle

Play a board game against the computer while modeling and solving simple equations and evaluating simple expressions. Choose level 2 (level 1 is too easy for 7th grade).

http://www.free-training-tutorial.com/math-games/algebra-noodle.html

Matching Algebraic Expressions with Word Phrases

Five sets of word phrases to match with expressions.

https://maisonetmath.com/algebra/algebra-quizzes/292-matching-algebraic-expressions-with-word-phrases

PROPERTIES OF THE OPERATIONS

Properties of Operations at Quizlet

Includes explanations, online flashcards, and a test for the properties of operations (commutative, associate, distributive, inverse, and identity properties). The inverse and identity properties are not covered in this chapter of Math Mammoth but can be learned at the website. The identity property refers to the special numbers that do not change addition or multiplication results (0 and 1).

http://quizlet.com/2799611/properties-of-operation-flash-cards/

Commutative/Associative/Distributive Properties Matching Game

Match the terms and expressions in the two columns.

http://www.quia.com/cm/61114.html?AP rand=1554068841

Properties of Multiplication

Simple online practice about the commutative, associative, distributive, and identity properties of multiplication. http://www.aaamath.com/pro74b-propertiesmult.html

Properties of Multiplication

Simple online practice about the commutative, associative, distributive, and identity properties of multiplication. http://www.aaamath.com/pro74ax2.htm

Properties of the Operations Scatter Game

Drag the corresponding items to each other to make them disappear.

http://quizlet.com/763838/scatter

Associative, Distributive and Commutative Properties

Examples of the various properties followed by a simple self-test.

http://www.mathwarehouse.com/properties/associative-distributive-and-commutative-properties.php

SIMPLIFYING EXPRESSIONS

Simplifying Algebraic Expressions Quiz

An online guiz of 15 questions.

http://www.quia.com/quiz/1200540.html

Distributive Property Quiz

Reinforce your skills with this interactive online quiz.

https://www.thatquiz.org/tg/practicetest?13v7ctoiwrlbs

THE DISTRIBUTIVE PROPERTY

Factor the Expressions Quiz

Factor expressions such as 3x + 15 into 3(x + 5). http://www.thatquiz.org/tq-0/?-jh00-l3-p0

Distributive Property Practice

Guided practice for applying the distributive property, such as writing -8(-7a + 10) as 56a - 80. http://www.hstutorials.net/dialup/distributiveProp.htm

Distributive Property Game

Solve questions related to the usage of the distributive property amidst playing a game. Play either a bouncing balls game or free-kick soccer game, with the same questions.

http://reviewgamezone.com/games3/bounce.php?test_id=22828&title=DISTRIBUTIVE%20PROPERTY http://reviewgamezone.com/games3/freekick.php?test_id=22828&title=DISTRIBUTIVE%20PROPERTY

EVALUATE EXPRESSIONS

Escape Planet

Choose the equation that matches the words.

http://www.harcourtschool.com/activity/escape_planet_6/

Evaluating Expressions Quiz

Includes ten multiple-choice questions.

https://maisonetmath.com/algebra/algebra-quizzes/290-evaluating-expressions

Writing and Evaluating Expressions Quiz

This quiz has 12 multiple-choice questions and tests both evaluating and writing expressions.

http://www.quibblo.com/quiz/aWAUlc6/Writing-Evaluating-Expressions

TERMINOLOGY

Coefficients, Like Terms, and Constants

How to find and name the coefficients, like terms, and constants in expressions.

http://mathcentral.uregina.ca/QQ/database/QQ.09.07/h/maddie1.html

Identifying Variable Parts and Coefficients of Terms

After the explanations, you can generate exercises by pushing the button that says "new problem." The script shows you a multiplication expression, such as -(3e)(3z)m, and you need to identify its coefficient and variable part, effectively by first simplifying it.

http://www.onemathematicalcat.org/algebra_book/online_problems/id_var_part_coeff.htm#exercises

Identifying Parts of Algebraic Expressions

Answer questions about variables, expressions, equations, and inequalities in this multiple-choice test. https://reviewgamezone.com/mc/candidate/test/?test_id=23122&title=Identifying%20Parts%20Of%20Algebraic%20Expressions

Algebra - Basic Definitions

Clear definitions with illustrations of basic algebra terminology, including term, coefficient, constant, and expression.

http://www.mathsisfun.com/algebra/definitions.html

GENERAL

Balance Beam Activity

A virtual balance that poses puzzles where the student must think algebraically to find the weights of various figures. Includes three levels.

http://mste.illinois.edu/users/pavel/java/balance/index.html

Nine Digits Puzzles

Practice your reasoning skills with these interactive online puzzles.

https://www.transum.org/software/SW/Starter of the day/students/hot/NineDigits.asp?Level=2

Algebra Puzzle

Find the value of each of the three objects presented in the puzzle. The numbers given represent the sum of the objects in each row or column.

http://www.mathplayground.com/algebra_puzzle.html

Algebraic Expressions - Online Assessment

During this online quiz you must simplify expressions, combine like terms, use the distributive property, express word problems as algebraic expressions and recognize when expressions are equivalent. Each incorrect response will allow you to view a video explanation for that problem.

https://maisonetmath.com/algebra/algebra-quizzes/287-algebraic-expressions-assessment

Simplifying Expressions

Example. Simplify $2x \cdot 4 \cdot 5x$.

Notice, this expression contains only multiplications (because 2x and 5x are also multiplications).

Since we can multiply in any order, we can write this expression as $2 \cdot 4 \cdot 5 \cdot x \cdot x$.

Now we multiply 2, 4, and 5 to get 40. What is left to do? The part $x \cdot x$, which is written as x^2 .

So,
$$2x \cdot 4 \cdot 5x = 40x^2$$
.

Note: The equals sign used in $2x \cdot 4 \cdot 5x = 40x^2$ signifies that the two expressions are equal no matter what value x has. That equals sign does not signify an equation that needs to be solved.

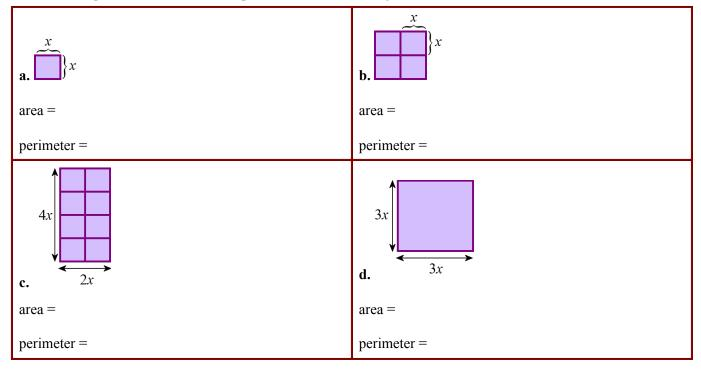
Similarly, we can simplify the expression x + x and write 2x instead. That whole process is usually written as x + x = 2x.

Again, the equals sign there does not indicate an equation to solve, but just the fact that the two expressions are equal. In fact, if you think of it as an equation, *any* number *x* satisfies it! (Try it!)

1. Simplify the expressions.

a. $p + 8 + p + p$	b. p · 8 · p · p · p	c. 2 <i>p</i> + 4 <i>p</i>
d. 2p · 4p	e. 5x · 2x · x	$\mathbf{f.}\ \ y\cdot 2y\cdot 3\cdot 2y\cdot y$

2. Write an expression for the area and perimeter of each rectangle.



22

- 3. **a.** Sketch a rectangle with sides 2b and 7b long.
 - **b.** What is its area?
 - **c.** What is its perimeter?
- 4. **a.** The perimeter of a rectangle is 24*s*. Sketch one such rectangle.

What is its area?

Hint: there are many possible answers.

- **b.** Find the area and perimeter of your rectangle in (a) if *s* has the value 3 cm.
- 5. a. Which expression below is for an area of a rectangle? Which one is for a perimeter?

$$4a+4b$$
 $2a \cdot 2b$

- **b.** Sketch the rectangle.
- 6. **a.** Find the value of the expressions 3p and p + 3 for different values of p.

Value of p	3 <i>p</i>	p + 3
0		
0.5		
1		
1.5		
2		
2.5		
3		
3.5		
4		

b. Now, look at the table. Can you tell which is larger, 3p or p + 3?

23

Some review! In algebra, a **term** is an expression that consists of numbers and/or variables that are multiplied together. A single number or variable is also a term.

Examples.

- 2xy is a term, because it only contains multiplications, a number, and variables.
- $(5/7)z^3$ is a term. Remember, the exponent is a shorthand for repeated multiplication.
- Addition and subtraction separate the individual terms in an expression from each other. For example, the expression $2x^2 6y^3 + 7xy + 15$ has four terms, separated by the plus and minus signs.
- s + t is not a term, because it contains addition. Instead, it is a sum of two terms, s and t.

The number by which a variable or variables are multiplied is called a *coefficient*.

Examples.

- The term 0.9ab has the coefficient 0.9.
- The coefficient of the term m^2 is 1, because you can write m^2 as $1 \cdot m^2$.

If the term is a single number, such as 7/8, we call it a *constant*.

Example. The expression $1.5a + b^2 + 6/7$ has three terms: 1.5a, b^2 , and 6/7. The last term, 6/7, is a constant.

7. Fill in the table.

Expression	the terms in it	coefficient(s)	Constants
(5/6)s			
w ³			
0.6x + 2.4y			
x + 3y + 7			
p · 101			
$x^5y^2 + 8$			

The two terms in the expression $2x^2 + 5x^2$ are **like terms**: they have the same variable part (x^2) . Because of that, we can add the two terms to simplify the expression. To do that, simply add the coefficients 2 and 5 and use the same variable part: $2x^2 + 5x^2 = 7x^2$. It is like adding 2 apples and 5 apples.

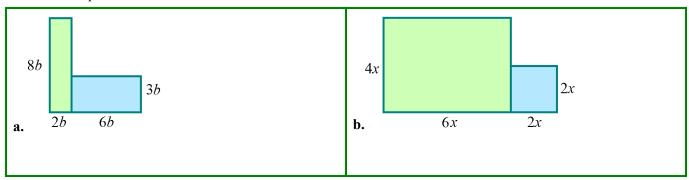
However, you cannot add (or simplify) 2x + 7y. That would be like adding 2 apples and 7 oranges.

Example. Simplify 6x - x - 2x + 9x. The terms are like terms, so we simply add or subtract the coefficients: 6 - 1 - 2 + 9 = 12 and tag the variable part x to it. The expression simplifies to 12x.

8. Simplify the expressions.

a. $5p + 8p - p$	b. $p^2 + 8p^2 + 3p^2$	c. $12a^2 - 8a^2 - 3a^2$

9. Write an expression for the total area.



In the following problems, write an expression for part (a), and then for part (b) write an equation and solve it. Don't skip writing the equation, even if you can solve the problem without it, because we are practicing writing equations! You don't have to use algebra to solve the equations—you can solve them in your head or by guessing and checking.

10. **a.** The length of a rectangle is 4 meters and its width is w. What is its perimeter? Write an expression.

b. Let's say the perimeter has to be 22 meters. How wide is the rectangle then? Write an *equation* for this situation, using your expression from (a).

Remember, you do not have to use algebra to solve the equation—you can solve it in your head or by "guess and check." But do write the equation.

11. **a.** Linda borrows six books from the library each week, and her mom borrows two. How many books, in total, do both of them borrow in *w* weeks? Write an expression.

b. How many weeks will it take them to have borrowed 216 books? Write an equation.

12. **a.** Alice buys y containers of mints for \$6 apiece. A fixed shipping cost of \$5 is added to her order. What is her total cost? Write an expression.

b. Alice's total bill was \$155. How many containers of mints did she buy? Write an equation.



a. What is the total value, in cents, if Ashley has *n* dimes and *m* quarters? Write an expression.

b. The total value of Ashley's coins is 495 cents. How many dimes and quarters can she have? *Hint: make a table to organize the possibilities.*

Chapter 2: Integers Introduction

This chapter deals with integers, which are signed (positive or negative) whole numbers. We begin with a review of addition and subtraction of integers from 6th grade. Then we study in detail multiplication and division of integers and conclude with negative fractions and the order of operations.

The first lesson reviews the concepts of integers, absolute value, the opposite of an integer, and simple inequalities on a number line. The next lessons present the addition and subtraction of integers through two visual models: first as movements on a number line, and then using positive and negative counters. These lessons also endeavor to connect the addition and subtraction of integers with various situations from real life.

The lesson *Subtraction of Integers* includes this important principle: Any subtraction can be converted into an addition (of the number with the opposite sign) and vice versa. This principle allows us to calculate not only subtractions such as 5 - (-7) but also problems that contain both addition and subtraction. These mixed problems become simple sums after the subtractions have been converted into additions. Converting subtractions into additions or vice versa is also important when simplifying expressions. For example, 5 + (-x) can be simplified to 5 - x.

Next, we study the distance between two integers. This can be found by taking the absolute value of their difference: the distance between x and y is |x-y|. Students learn to use this formula to find distances between integers, and they also compare the result the formula gives to the answer they get by logical thinking.

The lesson *Multiplying Integers* not only teaches the mechanics of how to multiply integers but also gives both intuitive understanding and formal justification for the shortcut, "a negative times a negative makes a positive." This formal justification using the distributive property introduces and illustrates the type of careful and precise reasoning that mathematicians use in proofs.

The next lesson, on the division of integers, leads naturally into the topic of negative fractions in the following lesson. The final topic is a review of the order of operations: we perform several operations at a time with integers.

You can find matching videos for the topics in this chapter at http://www.mathmammoth.com/videos/prealgebra/pre-algebra-videos.php#integers

The Lessons in Chapter 2

	page	span
Integers	41	4 pages
Addition and Subtraction on the Number Line	45	4 pages
Addition of Integers	49	3 pages
Subtraction of Integers	52	4 pages
Adding and Subtracting Many Integers	56	2 pages
Distance and More Practice	58	4 pages
Multiplying Integers	62	5 pages
Dividing Integers	67	2 pages
Negative Fractions	69	4 pages
The Order of Operations	73	2 pages
Chapter 2 Mixed Review	75	2 pages
Chapter 2 Review	77	3 pages

Helpful Resources on the Internet

Integers Video Lessons by Maria

A set of free videos that teach the topics in this book — by the author.

http://www.mathmammoth.com/videos/prealgebra/pre-algebra-videos.php#integers

Free Downloadable Integer Fact Sheets

http://www.homeschoolmath.net/download/Add_Subtract_Integers_Fact_Sheet.pdf http://www.homeschoolmath.net/download/Multiply Divide Integers Fact Sheet.pdf

ORDERING INTEGERS

Number Balls

Click the balls in the ascending order of numbers.

http://www.sheppardsoftware.com/mathgames/numberballs/numberballsAS2.htm

Plot Inequalities Quiz

Practice plotting simple inequalities, such as x < -7, on a number line in this 10-question interactive quiz. https://www.thatquiz.org/tq-o/?-j18-l3-p0

Compare Integers Quiz

A 10-question online quiz where you compare two integers. You can also modify the quiz parameters to include sums, differences, products, and quotients, which makes it more challenging. http://www.thatquiz.org/tq-8/?-j11-l1i-p0

Diamond Drop

Drag integers to the empty spaces in comparison sentences (such as ___ < __, __ = ___, and ___ > ___) as they fall from the top of the screen. (The link does not work when clicked from the PDF file; please copy and paste it into your browser window.)

http://oame.on.ca/CLIPS/swfPlayer.html?swfURL=lib/CL005_IntegersRepresentCompareOrder/CL005 C02 A05 C DiamondDrop/CL005 C02 A05 C DiamondDrop.swf

ABSOLUTE VALUE AND OPPOSITES

Number Opposites Challenge

Practice solving challenging problems finding the opposites of numbers.

https://www.khanacademy.org/math/arithmetic-home/negative-numbers/number-opposites/e/opposites-on-the-number-line

Number Balls - Absolute Value

Click the balls in the ascending order of numbers.

http://www.onlinemathlearning.com/absolute-value-game.html

Absolute Value Boxes

You are shown expressions with absolute value (such as |-11|, -|8| and |3|). Choose the one that has either the greatest or the least value.

http://www.xpmath.com/forums/arcade.php?do=play&gameid=96

Absolute Value to Find Distance

Practice taking the absolute value of the difference of two numbers to find the distance between those numbers. Apply this principle to solve word problems.

https://www.khanacademy.org/math/arithmetic-home/negative-numbers/abs-value/e/absolute-value-to-find-distance

Absolute Value Quiz

Find the absolute value of each integer or sum.

http://www.softschools.com/quizzes/math/absolute value/quiz1035.html

Absolute Value Exercises

Click on "new problem" to get randomly generated practice-problems that practice absolute value. http://www.onemathematicalcat.org/algebra book/online problems/intro abs val.htm#exercises

Absolute Value Quiz - harder

This quiz includes mixed operations and absolute value. http://www.softschools.com/testing/math/theme2.html

ADDITION AND SUBTRACTION

Number-Line Jump Maker

Practice making different-sized jumps on a customizable number line with this interactive tool. http://www.ictgames.com/numberlineJumpMaker/

Number-Line Addition

Click on the addition sentence on the fruit that matches the number line. Choose level 3. http://www.sheppardsoftware.com/mathgames/integers/FS NumberLine integer.htm

Number-Line Integer Subtraction

Click on the subtraction sentence on the fruit that matches the number line. Choose level 3. http://www.sheppardsoftware.com/mathgames/integers/FS NumberLine int minus.htm

Add Negative Numbers on a Number Line

Practice matching number line diagrams to addition expressions involving negative numbers. https://www.khanacademy.org/math/cc-seventh-grade-math/cc-7th-negative-numbers-add-and-subtract/cc-7th-add-sub-neg-number-line/e/adding-negative-numbers-on-the-number-line

Math Lines Integers

Combine positive and negative balls to make the target number. http://www.mathplayground.com/math_lines_integers.html

Spider Match

Choose pairs of numbers that add to the given integer. Can be played as a multi-player game or against the computer.

http://www.arcademics.com/games/spider-match/spider-match.html

Subtracting Integers Activity

Model subtraction problems by dragging individual + or - signs off the board. You may need to add neutral pairs (a positive-negative pair) to the working space to solve the problem.

https://web.archive.org/web/20160207140841/http://mathstar.lacoe.edu/newmedia/integers/subtract/activities/activities.html

Interpreting Negative Number Statements

Practice matching addition and subtraction equations to real-world scenarios in this interactive exercise. https://www.khanacademy.org/math/cc-seventh-grade-math/cc-7th-negative-numbers-add-and-subtract/cc-7th-add-sub-word-problems-w-negatives/e/negative-number-addition-and-subtraction--interpretation-problems

Add Integers Ouiz

Practice adding integers in this 10-question online quiz. https://www.thatquiz.org/tq-1/?-i4101-lk-p0

Understanding Subtraction as Adding the Opposite

Practice your integer skills with this interactive quiz.

https://www.khanacademy.org/math/arithmetic/arith-review-negative-numbers/arith-review-sub-neg-intro/e/understand-subtraction-as-adding-the-opposite

Subtracting Negative Integers

Practice subtracting positive and negative single-digit numbers in this interactive online activity. https://www.khanacademy.org/math/algebra-basics/basic-alg-foundations/alg-basics-negative-numbers/e/adding and subtracting negative numbers

Adding & Subtracting Several Negative Numbers

Practice solving addition and subtraction problems with several integers.

https://www.khanacademy.org/math/arithmetic/arith-review-negative-numbers/arith-review-add-and-sub-integersss/e/integer-addition-and-subtraction-2

Find the missing integers

Fill in the missing integer in addition equations such as $-23 + \underline{\hspace{1cm}} = -8$. http://www.aaamath.com/g8 65 x3.htm

Find the Missing Number

Practice finding the missing value in an addition or subtraction equation involving negative numbers. https://www.khanacademy.org/math/cc-seventh-grade-math/cc-7th-negative-numbers-add-and-subtract/cc-7th-add-and-sub-integers/e/integer-addition-and-subtraction

Space Coupe to the Rescue

By choosing a positive or negative number, the player controls the vertical position of a spaceship. If the spaceship reaches the same vertical position as a virus pod, the pod is destroyed.

https://web.archive.org/web/20120428115125/http://pbskids.org:80/cyberchase/math-games/space-couperescue/

Red and Black Triplematch Game for Adding Integers

This is a fun card game with 2-5 people to practice adding integers.

http://mathmamawrites.blogspot.com/2010/07/black-and-red-triplematch-card-game-for.html

Different Ways to Play "Integer War" Card Game

This page explains various ways to play a common card game that is used to review integers.

http://www.mathfilefoldergames.com/integer-war/

Combine Like Terms with Negative Coefficients

Simplify algebraic expressions by combining like terms. Coefficients on some terms are negative. https://www.khanacademy.org/math/algebra/introduction-to-algebra/alg1-manipulating-expressions/e/combining like terms 1

MULTIPLICATION AND DIVISION

Integers Multiplication Blocks

Click on numbers whose product is equal to the target number.

http://www.xpmath.com/forums/arcade.php?do=play&gameid=58

Integers Multiplication -144 to 144

Solve as many integer multiplication problems as you can within one minute with these online flashcards. http://www.xpmath.com/forums/arcade.php?do=play&gameid=17

Integers Division -81 to 81

Solve as many integer division problems as you can within one minute with these online flashcards. http://www.xpmath.com/forums/arcade.php?do=play&gameid=16

Fruit Splat Multiplication of Integers

Click on the fruit that has the correct answer to the integer multiplication problem.

http://www.sheppardsoftware.com/mathgames/integers/FS_Integer_multiplication.htm

Find the Missing Number Quiz

Practice integer multiplication with missing numbers in this interactive 10-question quiz. https://www.thatquiz.org/tq-1/?-j114-la-p0

ALL OPERATIONS / GENERAL

Rational Numbers on the Number Line

Practice placing positive and negative fractions and decimals on the number line in this interactive online activity. https://www.khanacademy.org/math/6th-engage-ny/engage-6th-module-3/6th-module-3-topic-a/e/fractions_on_the_number_line_3

Integer Operations Quiz

Practice several operations with integers in this 10-question interactive quiz.

https://www.thatquiz.org/tq-1/?-jh8f-la-p0

Multiplying & Dividing Negative Numbers Word Problems

Use this set of interactive word problems to reinforce your knowledge of integers.

https://www.khanacademy.org/math/cc-seventh-grade-math/cc-7th-negative-numbers-multiply-and-divide/cc-7th-mult-div-negword-problems/e/negative-number-word-problems-1

Order of Operations with Negative Numbers

Practice evaluating expressions using the order of operations in this interactive online activity.

https://www.khanacademy.org/math/algebra-basics/basic-alg-foundations/alg-basics-order-of-operations/e/order of operations

Integers Quiz

Test your integer skills in this interactive online quiz.

https://www.thatquiz.org/tq/practicetest?10w790opx3kmd

Numerate Game with Integers

In this game, two players take turns forming equations using the available tiles.

http://www.transum.org/Maths/Game/Numerate/Default.asp?Level=2

Integers Jeopardy

A jeopardy game where the questions involve adding, subtracting, multiplying, and dividing integers.

http://www.math-play.com/Integers-Jeopardy/Integers-Jeopardy.html

Solve For Unknown Variable - Integer Review

Find the value of an unknown variable in a given addition or subtraction equation with integers.

https://maisonetmath.com/algebra/algebra-quizzes/294-solve-for-unknown-variable-integer-review

Fruit Shoot Game: Mixed Integer Operations

Practice all four operations with integers while shooting fruits. You can choose the difficulty level and the speed.

http://www.sheppardsoftware.com/mathgames/fruitshoot/FS Mixed Integers.htm

Student CLIPS in Mathematics

Activities, video clips, and games for middle-school math topics, including integers.

http://oame.on.ca/CLIPS/

The History of Negative Numbers

While they seem natural to us now, in the past negative numbers have spurred controversy and have been called "fictitious" and other names.

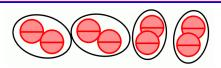
http://nrich.maths.org/public/viewer.php?obj_id=5961

http://www.classzone.com/books/algebra 1/page build.cfm?content=links app3 ch2&ch=2

Dividing Integers

Divide a negative number by a positive

The image illustrates $(-8) \div 4$, or eight negatives divided into four groups. We can see the answer is -2.



Any time a negative integer is divided by a positive integer, we can illustrate it as so many negative counters divided evenly into groups. The answer will be negative.

Divide a positive integer by a negative. For example, $24 \div (-8) = ?$

Remember, multiplication is the opposite operation to division. Let's write the answer to $24 \div (-8)$ as s. Then from that we can write a multiplication:

$$24 \div (-8) = s \quad \Rightarrow \quad (-8)s = 24$$

(You could use an empty line instead of s, if the variable s confuses you.)

The only number that fulfills the equation (-8)s = 24 is s = -3. Therefore, $24 \div (-8) = -3$.

Similarly, each time you divide a positive integer by a negative integer, the answer is <u>negative</u>.

Divide a negative integer by a negative. For example, $(-24) \div (-8) = ?$

Again, let's denote the answer to $-24 \div (-8)$ with y, and then write a multiplication sentence.

$$-24 \div (-8) = y \quad \Rightarrow \quad (-8)y = -24$$

The only number that fulfills the equation (-8)y = -24 is y = 3. Therefore, $-24 \div (-8) = 3$.

Similarly, each time you divide a negative integer by a negative integer, the answer is positive.

Summary. The symbols below show whether you get a positive or negative answer when you multiply or divide integers. Notice that the <u>rules for multiplication and division are the same!</u>

Multiplication	Examples	Division	Examples
⊕ · ⊖ = ⊖	$4 \cdot (-5) = -20$		$20 \div (-5) = -4$
○ · ○ = ○	$-4\cdot 5=-20$	$\div \bigoplus = \bigcirc$	$-20 \div 5 = -4$
○ · ○ = ○	$-4\cdot(-5)=20$	$\div \bigcirc = \bigcirc$	$-20 \div (-5) = 4$
⊕ ⋅ ⊕ = ⊕	$4\cdot 5=20$	$\bigoplus \div \bigoplus = \bigoplus$	$20 \div 5 = 4$

Here is a shortcut for *multiplication* and *division* (NOT for addition or subtraction):

- If both numbers have the same sign (both are positive *or* negative), the answer is positive.
- If the numbers have different signs, the answer is negative.

1. Divide.

a.
$$-50 \div (-5) =$$

 b. $(-8) \div (-1) =$ _____
 c. $81 \div (-9) =$ _____

 $-12 \div 2 =$ _____
 $14 \div (-2) =$ _____
 $-100 \div (-10) =$ _____

2. Multiply. Then use the same numbers to write an equivalent division equation.

a.
$$-5 \cdot (-5) =$$

$$\mathbf{c.} - 80 \cdot 8 = \underline{}$$

3. Four people shared a debt of \$280 equally. How much did each owe? Write an integer division.

4. In a math game, you get a negative point for every wrong answer and a positive point for every correct answer. Additionally, if you answer in 1 second, your negative points from the past get slashed in half!

Angie had accumulated 14 negative and 25 positive points in the game. Then she answered a question correctly in 1 second. Write an equation for her current "point balance."

5. Complete the patterns.

a.

$$12 \div 4 =$$

$$0 \div 4 =$$

$$(-4) \div 4 =$$

$$(-8) \div 4 =$$

$$(-12) \div 4 =$$

$$(-16) \div 4 =$$

b.

$$\div (-7) = -3$$

$$\div (-7) = -2$$

$$\div (-7) = -1$$

$$\div (-7) = 0$$

$$\div$$
 (-7) = 1

$$\div$$
 (-7) = 2

$$\div (-7) = 3$$

$$\div (-7) = 4$$

c.

$$60 \div = 2$$

$$-20 \div = 2$$

$$-60 \div = 2$$

6. Here's a funny riddle. Solve the math problems to uncover the answer.

E
$$(-8) = 2$$

$$N -12 \cdot (-5) =$$

$$\mathbf{E} \ \ (-144) \div 12 =$$

E
$$3 \cdot (-12) =$$

H
$$=$$
 \div 12 = -5

$$T -4 \cdot (-9) =$$

$$\mathbf{N} -15 \div = -5$$

E ____
$$\cdot$$
 (-6) = 0

$$V -45 \div _ = 5$$

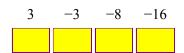
G
$$-1 \cdot (-9) =$$

S $-48 \div 6 =$

I
$$-7 \cdot _{-} = -84$$

Why is six afraid of seven? Because....





Chapter 3: One-Step Equations Introduction

The goal of this chapter is to solve one-step equations that involve integers. The first lesson reviews the concept of an equation and how to model equations using a pan balance (scale). Recall that the basic principle for solving equations is that, when you perform the same operation on both sides of an equation, the two sides remain equal.

The chapter presents two alternatives for keeping track of the operations to be performed on an equation. The one method, writing the operation under each side of the equation, is common in the United States. The other method, writing the operation in the right margin, is common in Finland. Either is adequate, and the choice is just a matter of the personal preference of the teacher.

The introduction to solving equations is followed by a lesson on addition and subtraction equations and another on multiplication and division equations. All the equations are easily solved in only one step of calculations. The twofold goal is to make the student proficient in manipulating negative integers and also to lay a foundation for handling more involved equations in Chapter 5.

In the next lesson, students write equations to solve simple word problems. Even though they could solve most of these problems without using the equations, the purpose of the lesson is to make the student proficient in writing simple equations before moving on to more complex equations from more difficult word problems.

The last topic, in the lesson *Constant Speed*, is solving problems with distance (d), rate or velocity (v), and time (t). Students use the equivalent formulas d = vt and v = d/t to solve problems involving constant or average speed. They learn an easy way to remember the formula v = d/t from the unit for speed that they already know, "miles per hour."

As a reminder, it is not recommended that you assign all the exercises by default. Use your judgment, and strive to vary the number of assigned exercises according to the student's needs. Some students might only need half or even less of the available exercises, in order to understand the concepts.

The Lessons in Chapter 3

The Dessons in Chapter C	page	span
Solving Equations	82	7 pages
Addition and Subtraction Equations	89	4 pages
Multiplication and Division Equations	93	4 pages
Word Problems	97	3 pages
Constant Speed	100	7 pages
Chapter 3 Mixed Review	107	3 pages
Chapter 3 Review	110	2 pages

Helpful Resources on the Internet

The Simplest Equations - Video Lessons by Maria

A set of free videos that teach the topics in this chapter - by the author.

http://www.mathmammoth.com/videos/prealgebra/pre-algebra-videos.php#equations

Stable Scales Quiz

In each picture, the scales are balanced. Can you find the weight of the items on the scales? http://www.transum.org/software/SW/Starter_of_the_day/Students/Stable_Scales_Quiz.asp

Model Algebra Equations

Model an equation on a balance using algebra tiles (tiles with numbers or the unknown x). Then, solve the equation by placing -1 tile on top of +1 tile or vice versa. Includes one-step and two-step equations. http://www.mathplayground.com/AlgebraEquations.html

Balance When Adding and Subtracting

Click on the buttons above the scales to add or subtract until you can figure out the value of x in the equation. http://www.mathsisfun.com/algebra/add-subtract-balance.html

One-Step Equations Quizzes

Practice one-step equations in these timed guizzes.

http://crctlessons.com/One-Step-Equations/one-step-equations.html

http://crctlessons.com/One-Step-Equation-Test/one-step-equation-test.html

Modeling with One-Step Equations

Practice writing basic equations to model real-world situations in this interactive activity from Khan Academy. https://www.khanacademy.org/math/pre-algebra/pre-algebra-equations-expressions/pre-algebra-equation-word-problems/e/equations-in-one-variable-1

Exploring Equations E-Lab

Choose which operation to do to both sides of an equation in order to solve one-step equations. http://www.harcourtschool.com/activity/elab2004/gr6/12.html

Algebra Four

A connect four game with equations. For this level, choose difficulty "Level 1" and "One-Step Problems". http://www.shodor.org/interactivate/activities/AlgebraFour/

Function Machine

Investigate the relationship between input and output values with this interactive online activity. https://www.mathplayground.com/functionmachine.html

One-Step Equation Game

Choose the correct root for the given equation (multiple-choice), and then you get to attempt to shoot a basket. http://www.math-play.com/One-Step-Equation-Game.html

Arithmagons

Find the numbers that are represented by question marks in this interactive puzzle. http://www.transum.org/Software/SW/Starter of the day/starter August20.ASP

Cars

Use clues to help you find the total cost of four cars in this fun brainteaser. http://www.transum.org/Software/SW/Starter of the day/starter July16.ASP

Distance, Speed, and Time from BBC Bitesize

Instruction, worked out exercises, and an interactive quiz relating to constant speed, time, and distance. A triangle with letters D, S, and T helps students remember the formulas for distance, speed, and time. http://www.bbc.co.uk/bitesize/standard/maths_i/numbers/dst/revision/1/

Absorb Advanced Physics - Speed

An online tutorial that teaches the concept of average speed with the help of interactive simulations and exercises. http://www.absorblearning.com/advancedphysics/demo/units/010101.html#Describingmotion

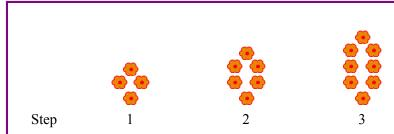
Multiplication and Division Equations

Do you remember how to show simplification ? Just cross out the numbers and write the new numerator above the fraction and the new denominator below it. Notice that the number you divide by (the 5 in the fraction at the right) isn't indicated in any way!	$\frac{\frac{7}{35}}{\frac{5}{5}} = \frac{7}{11}$
We can simplify expressions involving variables in exactly the same way. In the examples on the right, we cross out the <i>same number</i> from the numerator and the denominator. That is based on the fact that a number divided by itself is 1. We could write a little "1" beside each number that is crossed out, but that is usually omitted.	$\frac{2x}{2} = x \qquad \frac{5s}{5} = s$ $\frac{4x}{x} = 4$
In this example, we simplify the fraction 3/6 into 1/2 the usual way.	$\frac{\frac{1}{3x}}{\frac{8}{2}} = \frac{1}{2}x \text{ or } \frac{x}{2}$
Notice: We divide both the numerator and the denominator by 8, but <u>this leaves -1 in the denominator</u> . Therefore, the whole expression simplifies to $-z$ instead of z .	$\frac{8z}{-8} = \frac{z}{-1} = -z$

1. Simplify.

a. $\frac{8x}{8}$	b. $\frac{8x}{2}$	c. $\frac{2x}{8}$
d. $\frac{-6x}{-6}$	e. $\frac{-6x}{6}$	f. $\frac{6x}{-6}$
$\mathbf{g.} \ \frac{6w}{2}$	$\mathbf{h.} \ \frac{6w}{w}$	i. $\frac{6w}{-2}$

2. Draw the fourth and fifth steps of the pattern and answer the questions.



- a. How would you describe the growth of this pattern?
- **b.** How many flowers will there be in step 39?
- **c.** In step *n*?

Now you should be ready to use multiplication and division to solve simple equations.

Example 1. Solve
$$-2x = 68$$
.

The unknown is being multiplied by -2. To isolate it, we need to divide both sides by -2. (See the solution on the right.)

We get x = -34. Lastly we check the solution by substituting -34 in the place of x in the original equation:

$$-2(-34) \stackrel{?}{=} 68$$

$$68 = 68$$
 It checks.

$$-2x = 68$$

$$\frac{-2x}{-2} = \frac{68}{-2}$$

We divide both sides by
$$-2$$
.

This is the original equation.

$$\frac{2x}{2} = \frac{68}{-2}$$

$$x = -34$$

Now it is time to simplify. We cross out the -2 factors on the left side. On the right side, we do the division.

This is the final answer.

Note: Most people combine the first 3 steps into one when writing the solution. Here they are written out for clarity.

3. Solve. Check your solutions.

a.
$$5x = -45$$

b.
$$-3y = -21$$

c.
$$-4 = 4s$$

d.
$$72 = -6y$$

4. Solve. Simplify the one side first.

a.
$$-5q = -40 - 5$$

b.
$$2 \cdot 36 = -6y$$

c.
$$3x = -4 + 3 + (-2)$$

d.
$$5 \cdot (-4) = -10z$$

Example 2. Solve
$$\frac{x}{-6} = -5$$
.

Here the unknown is divided by -6. To undo that division, we need to *multiply* both sides by -6. (See the solution on the right.)

We get x = 30. Lastly we check the solution:

$$\frac{30}{-6} \stackrel{?}{=} -5$$

$$-5 = -5$$

$$\frac{x}{-6}$$
 = -5

$$\frac{x}{-6} \cdot (-6) = -5 \cdot (-6)$$

$$\frac{x}{8} \cdot (8) = 30$$

$$x = 30$$

This is the original equation.

We multiply both sides by -6.

Now it is time to simplify. We cross out the -6 factors on the left side, and multiply on the right.

This is the final answer.

When writing the solution, most people would combine steps 2 and 3. Here both are written out for clarity.

5. Solve. Check your solutions.

a.
$$\frac{x}{2} = -45$$

b.
$$\frac{s}{-7} = -11$$

c.
$$\frac{c}{-7} = 4$$

d.
$$\frac{a}{-13} = -9 + (-11)$$

- 6. Write an equation for each situation. Then solve it. Do not write the answer only, as the main purpose of this exercise is to practice writing equations.
 - **a.** A submarine was located at a depth of 500 ft. There was a shark swimming at 1/6 of that depth. At what depth is the shark?

b. Three towns divided highway repair costs equally. Each town ended up paying \$21,200. How much did the repairs cost in total?

Example 3. Solve $-\frac{1}{5}x = 2$. Here the unknown is multiplied by a negative fraction, but do not panic!

You see, you can also write this equation as $\frac{x}{-5} = 2$, where the unknown is simply divided by negative 5.

So what should we do in order to isolate *x*?

That is correct! Multiplying by -5 will isolate x. In the boxes below, this equation is solved in two slightly different ways, though both are doing essentially the same thing: multiplying both sides by -5.

Multiplying a fraction by its reciprocal:

$$-\frac{1}{5}x = 2 | \cdot (-5)$$

$$(-5)\cdot\left(-\frac{1}{5}\right)x = (-5)\cdot 2$$
 Note that -5 times $-1/5$ is 1.

$$1x = -10$$

$$x = -10$$

Canceling a common factor:

$$-\frac{1}{5}x = 2 \qquad \begin{array}{c} \text{rewrite the equation} \\ \frac{x}{-5} = 2 & |\cdot(-5)| \end{array}$$

$$\frac{x}{5} \cdot (5) = 2 \cdot (-5)$$

$$x = -10$$

Lastly we check the solution by substituting -10in place of x in the original equation:

$$-\frac{1}{5}(-10) \stackrel{?}{=} 2$$

It checks.

7. Solve. Check your solutions.

a.
$$\frac{1}{3}x = -15$$
 b. $-\frac{1}{6}x = -20$ **c.** $-\frac{1}{4}x = 18$

b.
$$-\frac{1}{6}x = -20$$

c.
$$-\frac{1}{4}x = 18$$

d.
$$-2 = -\frac{1}{9}x$$

e.
$$-21 = \frac{1}{8}x$$

f.
$$\frac{1}{12}x = -7 + 5$$

Chapter 4: Rational Numbers Introduction

In this chapter we study *rational* numbers, which are numbers that can be written as a *ratio* of two integers. All fractions and whole numbers are rational numbers, and so are percents and decimals (except non-ending non-repeating decimals). Obviously, students already know a lot about rational numbers and how to calculate with them. Our focus in this chapter is to extend that knowledge to negative fractions and negative decimals.

The first lesson presents the definition of a rational number, how to convert rational numbers back and forth between their fractional and decimal forms, and a bit about repeating decimals (most fractions become repeating decimals when written as decimals). The next lesson deals with adding and subtracting rational numbers, with an emphasis on adding and subtracting negative fractions and decimals.

The next two lessons are about multiplying and dividing rational numbers. The first of the two focuses on basic multiplication and division with negative fractions and decimals. The second of the two compares multiplying and dividing in decimal notation to multiplying and dividing in fraction notation. Students come to realize that, though the calculations—and even the answers—may look very different, the answers are equal. The lesson also presents problems that mix decimals, fractions, and percents, and deals with real-life contexts for the problems and the importance of pre-estimating what a reasonable answer would be.

The lesson *Many Operations with Rational Numbers* reviews the order of operations and applies it to fraction and decimal problems with more than one operation. It also presents a simple method to solve complex fractions, which are fractions that contain another fraction, either in the numerator, in the denominator, or in both.

After a lesson on scientific notation, the instructional portion of the chapter concludes with two lessons on solving simple equations that involve fractions and decimals.

You can find matching videos for some of the topics in this chapter at http://www.mathmammoth.com/videos/prealgebra/pre-algebra-videos.php#rational

The Lessons in Chapter 4

	page	span
Rational Numbers	116	8 pages
Adding and Subtracting Rational Numbers	124	6 pages
Multiply and Divide Rational Numbers 1	130	4 pages
Multiply and Divide Rational Numbers 2	134	7 pages
Many Operations with Rational Numbers	141	4 pages
Scientific Notation	145	3 pages
Equations with Fractions	148	5 pages
Equations with Decimals	153	3 pages
Chapter 4 Mixed Review	156	2 pages
Chapter 4 Review	158	5 pages

Helpful Resources on the Internet

Rational Numbers - Video Lessons by Maria

A set of free videos that teach the topics in this book - by the author.

http://www.mathmammoth.com/videos/prealgebra/pre-algebra-videos.php#rational

RATIONAL NUMBERS

Compare Positive and Negative Decimals

Choose the correct inequality or equals sign from the dropdown box between each set of two numbers. http://www.transum.org/software/SW/Starter of the day/Students/Inequalities.asp?Level=2

Compare Rational Numbers

Practice comparing decimals, percents, fractions, and mixed numbers in this interactive exercise. https://www.khanacademy.org/math/cc-seventh-grade-math/cc-7th-fractions-decimals/cc-7th-add-sub-rationalnumbers/e/comparing-rational-numbers

Recurring Decimals and Fractions

Grade or No Grade where you answer multiple-choice questions about repeating decimals. https://sites.google.com/a/revisemaths.org.uk/revise/number-files/recdecfrac-gong.swf?attredirects=0

Terminating vs. Repeating Decimals Game

A card game that practices repeating and terminating decimals. Several fun twists to score extra points! This game costs \$1 (per download).

http://www.teacherspayteachers.com/Product/Terminating-VS-Repeating-Decimals-Game-425199

Terminating and Repeating Decimals Worksheet

A 10-question online quiz about repeating decimals.

http://worksheets.tutorvista.com/terminating-and-repeating-decimals-worksheet.html

Converting Repeating Decimals to Fractions

A lesson that explains the method for writing repeating decimals as fractions.

http://www.basic-mathematics.com/converting-repeating-decimals-to-fractions.html

Classifying Numbers

Drag the given numbers to the correct sets. This chapter of Math Mammoth does not teach about square roots and irrational numbers, but you can probably do these activities, if you note that most square roots are irrational, and that the set of whole numbers is $\{0, 1, 2, 3, 4, ...\}$.

http://www.softschools.com/math/classifying numbers/

http://www.softschools.com/math/classifying numbers/real rational integer whole natural irrational number table/

Number System Muncher

"Munch" or select all the numbers from the grid that are in the specified set. Again, this chapter of Math Mammoth does not teach about square roots and irrational numbers, but you can probably play the game, if you note the following: Finding a square root is the opposite operation of squaring. For example, $\sqrt{25} = 5$ because $5^2 = 25$. Therefore, $\sqrt{25}$ is actually a natural number (5). However, most square roots, such as

 $\sqrt{5}$ and $\sqrt{13}$ are irrational.

https://web.archive.org/web/20160323053948/http://staff.argyll.epsb.ca/jreed/math9/strand1/munchers.htm

ADD AND SUBTRACT RATIONAL NUMBERS

Adding and Subtracting Rational Numbers Test

A 15-question test about adding, subtracting, and comparing rational numbers. http://teachers.henrico.k12.va.us/math/hcpsalgebra1/Documents/examviewweb/ev2-2.htm

Adding and Subtracting Rational Numbers Worksheets

Generate a worksheet for adding and subtracting negative fractions and decimals. http://www.math-aids.com/Algebra/Algebra 1/Basics/Add Sub Rational.html

Add Decimals Quiz

Reinforce your decimal addition skills with this 10-question online quiz. https://www.thatquiz.org/tq-3/?-j1i1-lk-p0

Add Fractions Quiz

Add the fractions, and express the answer as a simple fraction in lowest terms in this 10-question quiz. https://www.thatquiz.org/tq-3/?-j1gh-la-p0

Adding and Subtracting Rational Numbers Quiz

Practice addition and subtraction of rational numbers with this interactive quiz.

http://www.softschools.com/quizzes/math/adding_and_subtracting_rational_numbers/quiz3284.html

Adding and Subtracting Negative Fractions

Practice adding and subtracting positive and negative fractions with this interactive online activity. https://www.khanacademy.org/math/algebra-basics/basic-alg-foundations/alg-basics-fractions/e/adding_and_subtracting_fractions

Adding and Subtracting Rational Numbers

Practice adding and subtracting negative fractions, decimals, and percents with this interactive online exercise. https://www.khanacademy.org/math/cc-seventh-grade-math/cc-7th-fractions-decimals/cc-7th-add-sub-rational-numbers/e/adding and subtracting rational numbers

Add and Subtract Fractions Quiz

Add and subtract negative fractions and solve simple equations. Refresh the page to get a different set of questions. http://www.phschool.com/webcodes10/index.cfm?fuseaction=home.gotoWebCode&wcprefix=asa&wcsuffix=0204

MULTIPLY AND DIVIDE RATIONAL NUMBERS

Multiply and Divide Fractions Quizzes

Multiple-choice quizzes of five questions. Refresh the page to get a different set of questions. http://www.phschool.com/webcodes10/index.cfm?fuseaction=home.gotoWebCode&wcprefix=asa&wcsuffix=0205

Fractions Quiz

Multiple-choice quiz of five questions. Refresh the page to get a different set of questions. http://www.phschool.com/webcodes10/index.cfm?wcprefix=asa&wcsuffix=0205&area=view

Multiply and Divide Rational Numbers Quiz

A multiple-choice quiz of five questions.

http://www.softschools.com/quizzes/math/multiply rational numbers/quiz3285.html

Multiply and Divide Fractions

Practice multiplying and dividing fractions with positive numbers with this interactive exercise. http://www.onemathematicalcat.org/algebra_book/online_problems/md_fractions.htm#exercises

Divide Positive and Negative Fractions

Practice dividing fractions. The fractions in these problems may be positive or negative. https://www.khanacademy.org/math/algebra-basics/basic-alg-foundations/alg-basics-fractions/e/dividing_fractions_2

Multiply Decimals by Fractions - Short Quiz

Practice multiplying decimals by fractions with this multiple-choice quiz. https://www.sophia.org/concepts/multiplying-decimals-by-fractions

Divide Fractions by Decimals - Short Quiz

Practice dividing fractions by decimals with this multiple-choice quiz.

https://www.sophia.org/concepts/dividing-fractions-by-decimals

Multiplying and Dividing Negative Numbers Word Problems

Practice matching situations to multiplication and division expressions and equations.

https://www.khanacademy.org/math/cc-seventh-grade-math/cc-7th-negative-numbers-multiply-and-divide/cc-7th-mult-div-negword-problems/e/negative-number-word-problems-1

Fractions Quiz

Practice negative fractions with this interactive online quiz.

http://www.phschool.com/webcodes10/index.cfm?wcprefix=asa&wcsuffix=0204&area=view

Simplify Complex Fractions

Practice simplifying complex fractions with this interactive online activity from Khan Academy.

https://www.khanacademy.org/math/cc-seventh-grade-math/cc-7th-negative-numbers-multiply-and-divide/cc-7th-mult-div-fractions-2/e/complex-fractions

Complex Fractions Quiz

Practice simplifying complex fractions with this interactive quiz.

http://www.saddleback.edu/faculty/LPerez/Algebra2go/prealgebra/fractions/compFrac.html

SCIENTIFIC NOTATION

Scientific Notation

Interactive practice where you write the given number in scientific notation.

http://www.xpmath.com/forums/arcade.php?do=play&gameid=21

Scientific Notation Quiz

Write numbers in scientific notation, and vice versa. You can also modify the quiz parameters.

http://www.thatquiz.org/tq-c/?-j820-l6-p0

Scientific Notation Ouizzes

Short, multiple-choice quizzes on scientific notation.

http://www.phschool.com/webcodes10/index.cfm?wcprefix=asa&wcsuffix=0208&area=view

EQUATIONS / GENERAL

Equations Quizzes

Five-question quizzes on simple equations with decimals or fractions. Refresh the page to get different questions. http://www.phschool.com/webcodes10/index.cfm?fuseaction=home.gotoWebCode&wcprefix=ara&wcsuffix=0404

http://www.phschool.com/webcodes10/index.cfm?fuseaction=home.gotoWebCode&wcprefix=bja&wcsuffix=0508

Fraction Four Game

Choose "algebra" as the question type to solve equations that involve fractions in this connect-the-four game.

http://www.shodor.org/interactivate/activities/FractionFour/

One-Step Equations with Fractions

This algebra 1 worksheet will produce one step problems containing fractions.

http://www.math-aids.com/Algebra/Algebra 1/Equations/One Step Fractions.html

One-Step Equations: Fractions and Decimals

Practice solving equations in one step by multiplying or dividing a number from both sides.

https://www.khanacademy.org/math/algebra/one-variable-linear-equations/alg1-one-step-mult-div-equations/e/one-step-mult-div-equations-2

7th Grade Numbers and Operations Jeopardy Game

The questions in this game range from absolute value to different operations with rational numbers. http://www.math-play.com/7th-Grade-Numbers-and-Operations-Jeopardy/7th-Grade-Numbers-and-Operations-Jeopardy.html

Sample worksheet from

Multiply and Divide Rational Numbers 1

In real life we often combine fractions, decimals, ratios, and percents — rational numbers in different forms — in the same situation. You need to be able to easily calculate with them in their different forms.

In this lesson, we will concentrate on multiplying and dividing decimals and fractions because percentages are usually rewritten as decimals and ratios as fractions before calculating with them.

To multiply decimals

Shortcut: First multiply as if there were no decimal points. Then put the decimal point in the answer so that the number of decimal digits in the answer is the SUM of the number of the decimal digits in all the factors.

Example 1. Solve $-0.2 \cdot 0.09$.

Multiply $2 \cdot 9 = 18$. The answer will have three decimals *and* be negative (Why?), so the answer is -0.018.

Multiply fractions and mixed numbers

- 1. Change any mixed numbers to fractions.
- 2. Multiply using the shortcut (multiply the numerators; multiply the denominators).

Example 2.
$$-\frac{4}{5} \cdot \left(-5\frac{1}{8}\right)$$

$$= -\frac{4}{5} \cdot \left(-\frac{41}{8}\right)$$

A negative times a negative makes $= -\frac{4}{5} \cdot \left(-\frac{41}{8}\right)$ A negative times a negative magnitude a positive, so we can drop the minus signs in the part step. minus signs in the next step.

$$= \frac{4 \cdot 41}{5 \cdot 8} = \frac{1 \cdot 41}{5 \cdot 2} = \frac{41}{10} = 4\frac{1}{10}$$

1. Write the rational numbers in their four forms.

	ratio		fraction		decimal		percent		ratio		fraction		decimal		percent
a.	2:5	=	<u>2</u> 5	=	0.4	=	40%	d.	:	=	$\frac{7}{20}$	=		=	
b.	3:4	=		=		=		e.	::	=		=		=	55%
c.	4:25	=		=		=		f.	::	=		=	0.85	=	

2. Multiply these in your head.

a. 0.1 · 6.5	b. -0.08 · 0.006	c. -0.09 · 0.02
d. -0.2 · (-1.6)	e. -0.8 · 1.1 · (-0.02)	f. 0.8 ²
g. (-0.5) ²	h. (-0.2) ³	i. (-0.1) ⁵

3. Multiply

	_ 1	$\left(-\frac{3}{2}\right)$
a.	7	$\left(-\frac{8}{8}\right)$

b.
$$\frac{1}{5} \cdot \left(-2\frac{1}{2}\right)$$

$$\mathbf{c.} - \frac{2}{9} \cdot \frac{5}{6} \cdot \frac{3}{10}$$

d.
$$-3\frac{1}{4} \cdot \frac{5}{2}$$

e.
$$\frac{7}{18} \cdot \left(-\frac{12}{27}\right)$$

f.
$$\frac{8}{7} \cdot \left(-\frac{3}{10}\right) \cdot 1\frac{1}{2}$$

4. Multiply using the regular multiplication algorithm (write one number under the other).

a.	12.5	2.5
и.	12.5	2.5

h.	-0	088	. (0 1	16

To divide decimals

- 1. If the divisor has no decimal digits, you can divide using long division "as is."
- 2. If the divisor does have decimal digits, multiply *both* the dividend and the divisor by the same number (usually a power of ten) to make the divisor into a whole number. Now with that whole number divisor, performing the long division has become straightforward.

Example 3. Solve $6 \div 0.5$ without a calculator.

Since 0.5 fits into 6 exactly twelve times, the answer is 12. So mental math was sufficient in this case.

Example 4. Solve $-92.91 \div 0.004$ without a calculator.

It may be easier to write the problem using a fraction line:

$$\frac{-92.91}{0.004} = \frac{-929.1}{0.04} = \frac{-9291}{0.4} = \frac{-92910}{4}$$

Notice how we multiply both the dividend and the divisor repeatedly by 10 until the divisor becomes a whole number (4). (You could, of course, simply multiply them both by 1,000 to start with.) Then we use long division.

The long division gives us the absolute value of the final answer, but we still need to apply the correct sign. So $-92.91 \div 0.004 = -23,227.5$.

Does this make sense? Yes. The answer has a very large absolute value because 0.004 is a very tiny number, and thus it "fits" into 92.91 multitudes of times.

					7.	
4	9 (2	9	1	0.	0
	<u>-8</u>					
	-	2				
	<u>-1</u>	2				
		0				
		=	8			
			1	. 1		
			_	X		

5. Divide using mental math.

a. −0.88 ÷ 4	b. 8.1 ÷ 9	c. 72 ÷ 10000
d. -1.6 ÷ (-0.2)	e. 8 ÷ 0.1	f. 0.8 ÷ (-0.04)

6. Multiply both the dividend and the divisor by the same number so that you get a divisor that is a *whole number*. Then divide using long division. If necessary, round your answer to three decimal digits.

a.	27.6	÷	0.3
•••	_ , . 0		0.5

b. 2.088 ÷ 0.06

To divide fractions and mixed numbers

- 1. Change any mixed numbers to fractions.
- 2. Divide using the shortcut. (Change the division into a multiplication by the reciprocal of the divisor.)

Example 5.
$$\frac{4}{5} \div \left(-2\frac{1}{2}\right)$$

$$= \frac{4}{5} \div \left(-\frac{5}{2}\right)$$

$$=\frac{4}{5}\cdot\left(-\frac{2}{5}\right)=-\frac{8}{25}$$

The answer makes sense, because 2 1/2 does not fit into 4/5, not even half-way.

7. Divide.

a.
$$-\frac{2}{9} \div \frac{6}{7}$$

b.
$$\frac{9}{8} \div \left(-1\frac{1}{2}\right)$$

c.
$$-10 \div \frac{5}{6}$$

d.
$$-\frac{1}{9} \div \left(-\frac{1}{3}\right)$$

e.
$$10 \frac{1}{5} \div \left(-2\frac{1}{3}\right)$$

f.
$$10 \div \frac{1}{6}$$

(This page intentionally left blank.)

Chapter 5: Equations and Inequalities Introduction

In this chapter we delve deeper into our study of equations. Now, the equations require two or more steps to solve and may contain parentheses. The variable may appear on both sides of the equation. Students will also write equations to solve simple word problems.

There is also another lesson on patterns of growth, which may seem to be simply a fascinating topic, but in reality presents the fundamentals of a very important concept in algebra—that of linear functions (although they are not mentioned by that name)—and complements the study of lines in the subsequent lessons.

After the section about equations, the text briefly presents the basics of inequalities and how to graph them on a number line. Students apply the principles for solving equations to solve simple inequalities and word problems that involve inequalities.

The last major topic is graphing. Students begin the section by learning to graph linear equations and continue on to the concept of slope, which in informal terms is a measure of the inclination of a line. More formally, slope can be defined as the ratio of the change in y-values to the change in x-values. The final lesson applies graphing to the previously-studied concepts of speed, time, and distance through graphs of the equation d = vt in the coordinate plane.

You might consider mixing the lessons from this chapter with lessons from some chapter from part B (such as chapter 6 or 8). For example, the student could study topics from this chapter and from the geometry chapter on alternate days, or study a little from each chapter each day. Such, somewhat spiral, usage of the curriculum can help prevent boredom, and also to help students retain the concepts better.

As a reminder, you will find free videos covering many topics of this chapter of the curriculum at https://www.mathmammoth.com/videos/ (choose 7th grade).

The Lessons in Chapter 5

- 110	page	span
Two-Step Equations	168	5 pages
Two-Step Equations: Practice	173	4 pages
Growing Patterns 2	177	4 pages
A Variable on Both Sides	181	6 pages
Some Problem Solving	187	3 pages
Using the Distributive Property	190	6 pages
Word Problems	196	3 pages
Inequalities	199	5 pages
Word Problems and Inequalities	204	2 pages
Graphing	206	4 pages
An Introduction to Slope	210	5 pages
Speed, Time and Distance	215	5 pages
Chapter 5 Mixed Review	220	3 pages
Chapter 5 Review	223	6 pages

Helpful Resources on the Internet

Pre-algebra Videos

A set of videos matching this pre-algebra course, made by the author.

http://www.mathmammoth.com/videos/prealgebra/pre-algebra-videos.php

TWO-STEP EQUATIONS

Model Algebraic Equations with a Scale

Model and solve algebraic equations using a pan balance and tiles. Choose "2-Step Equations" for this level. http://www.mathplayground.com/AlgebraEquations.html

Two-Step Equations Game

Choose the correct root for the given equation (multiple-choice), and then you get to attempt to shoot a basket. The game can be played alone or with another student.

http://www.math-play.com/Two-Step-Equations-Game.html

Solving Two-Step Equations

Type the answer to two-step-equations such as -4y + 9 = 29, and the computer checks it. If you choose "Practice Mode," it is not timed.

http://www.xpmath.com/forums/arcade.php?do=play&gameid=64

Two-Step Equations

Practice solving equations that take two steps to solve in this interactive exercise from Khan Academy. https://www.khanacademy.org/math/algebra/one-variable-linear-equations/alg1-two-steps-equations-intro/e/linear_equations_2

Two-Step Equations Word Problems

Practice writing equations to model and solve real-world situations in this interactive exercise.

https://www.khanacademy.org/math/algebra-basics/alg-basics-linear-equations-and-inequalities/alg-basics-two-steps-equations-intro/e/linear-equation-world-problems-2

Visual Patterns

Hundreds of growing patterns. The site provides the answer to how many elements are in step 43 of the pattern. http://www.visualpatterns.org/

SIMPLIFYING EXPRESSIONS

Factor the Expressions Quiz

Factor expressions. For example, -4x + 16 factors into -4(x - 4).

http://www.thatquiz.org/tq-0/?-jh00-l4-p0

Simplifying Algebraic Expressions Practice Problems

Practice simplifying expressions such as 4(2p-1)-(p+5) with these 10 questions. Answer key included. http://www.algebra-class.com/algebraic-expressions.html

Distributive Property with Negative Numbers

Use the distributive property to remove the parentheses in this interactive exercise. Click to see an example. http://www.hstutorials.net/dialup/distributiveProp.htm

Simplifying Algebraic Expressions (1)

Eight practice problems that you can check yourself about combining like terms and using the distributive property. http://www.algebralab.org/lesson.aspx?file=Algebra_BasicOpsSimplifying.xml

Simplifying Algebraic Expressions (2)

Check your knowledge of algebraic expressions with this interactive multiple-choice quiz. http://www.phschool.com/webcodes10/index.cfm?wcprefix=asa&wcsuffix=0602

MORE EQUATIONS

Balance When Adding and Subtracting Game

An interactive balance where you add or subtract x's and 1's until you leave x alone on one side. http://www.mathsisfun.com/algebra/add-subtract-balance.html

Solve Equations Quiz

A 10-question online quiz where you need to solve equations with an unknown on both sides. http://www.thatquiz.org/tq-0/?-j102-l4-p0

Equations Level 3 Online Exercise

Practice solving equations with an unknown on both sides in this self-check online exercise. http://www.transum.org/software/SW/Starter of the day/Students/Equations.asp?Level=3

Missing Lengths

Try to figure out the value of the letters used to represent the missing numbers. http://www.transum.org/software/SW/Starter_of_the_day/Students/Missing_Lengths.asp

Equations Level 4 Online Exercise

Practice solving equations which include brackets in this self-check online exercise. http://www.transum.org/software/SW/Starter of the day/Students/Equations.asp?Level=4

Equations Level 5 Online Exercise

This exercise includes more complex equations requiring multiple steps to find the solution. http://www.transum.org/software/SW/Starter of the day/Students/Equations.asp?Level=5

Solving Equations Quizzes

Here are some short online quizzes that you can check yourself. http://www.phschool.com/webcodes10/index.cfm?wcprefix=ara&wcsuffix=0406&area=view http://www.phschool.com/webcodes10/index.cfm?wcprefix=bja&wcsuffix=0701

Rags to Riches Equations

Choose the correct root to a linear equation. http://www.quia.com/rr/4096.html

Algebra Four Game

To practice the types of equations we study in this chapter, choose "Level 1," and tick the boxes "Variable on both sides," "Distributive Property," and "Two-Step Problems" (don't check "Quadratic Equations"). http://www.shodor.org/interactivate/activities/AlgebraFour/

Solve Equations Exercises

Click "new problem" (down the page) to get a randomly generated equation to solve. This exercise includes an optional graph which the student can use as a visual aid.

http://www.onemathematicalcat.org/algebra book/online problems/solve lin int.htm#exercises

Equation Word Problems Ouiz

Solve word problems which involve equations and inequalities in this multiple-choice online quiz. http://www.phschool.com/webcodes10/index.cfm?wcprefix=bja&wcsuffix=0704

Whimsical Windows - Equation Game

Write an equation for the relationship between *x* and *y* based on a table of *x* and *y* values. Will you discover the long lost black unicorn stallion?

http://mrnussbaum.com/whimsical-windows/

INEQUALITIES

Inequality

A six-question quiz on simple inequalities and their graphs. http://www.mathopolis.com/questions/q.php?id=12194

Equations and Inequalities

Test your skills with this multiple-choice quiz. http://www.phschool.com/webcodes10/index.cfm?wcprefix=ara&wcsuffix=0407&area=view

Plot Simple Inequalities

Practice plotting simple inequalities on a number line in this 10-question interactive quiz. https://www.thatquiz.org/tq-o/?-j18-l1-p0

Match Inequalities and Their Plots

Match the statements with the corresponding diagrams in this interactive online activity. http://www.transum.org/software/SW/Starter_of_the_day/Students/InequalitiesB.asp?Level=5

Solve Simple Inequalities

For each inequality, find the range of values for x which makes the statement true. An example is given. http://www.transum.org/software/SW/Starter_of_the_day/Students/InequalitiesC.asp?Level=6

Two-Step Inequality Word Problems

Practice constructing, interpreting, and solving linear inequalities that model real-world situations. https://www.khanacademy.org/math/algebra/one-variable-linear-inequalities/alg1-two-step-inequalities/e/interpretting-solving-linear-inequalities

SPEED, TIME, AND DISTANCE

Understanding Distance, Speed, and Time

An interactive simulation of two runners. You set their starting points and speeds, and observe their positions as the tool runs the simulation. It graphs the position of both runners in relation to time. http://illuminations.nctm.org/Activity.aspx?id=6378

Representing Motion

A tutorial an interactive quiz with various questions about speed, time, and distance. http://www.bbc.co.uk/schools/gcsebitesize/science/add_aqa_pre_2011/forces/represmotionrev1.shtml

Absorb Advanced Physics - Speed

An online tutorial that teaches the concept of average speed with the help of interactive simulations and exercises. http://www.absorblearning.com/advancedphysics/demo/units/010101.html#Describingmotion

Distance-Time Graphs

An illustrated tutorial about distance-time graphs. Multiple-choice questions are included. http://www.absorblearning.com/advancedphysics/demo/units/010103.html

Distance-Time Graph

Click the play button to see a distance-time graph for a vehicle which moves, stops, and then changes direction. http://www.bbc.co.uk/schools/gcsebitesize/science/add_aqa_pre_2011/forces/represmotionrev5.shtml

Distance Versus Time Graph Puzzles

Try to move the stick man along a number line in such a way as to illustrate the graph that is shown. http://davidwees.com/graphgame/ (This page intentionally left blank.)

A Variable on Both Sides

Example 1. Solve 2x + 8 = -5x.

Notice that the unknown appears on both sides of the equation. To isolate it, we need to

- either subtract 2x from both sides—because that makes 2x disappear from the left side
- or add 5x to both sides—because that makes
 −5x disappear from the right side.

$$2x + 8 = -5x$$

$$2x + 8 + 5x = 0$$

$$7x + 8 = 0$$

$$7x = -8$$

$$x = -8/7$$

$$+ 5x$$
(now add $2x$ and $5x$ on the left side)
$$- 8$$

$$\div 7$$

Check:

$$2 \cdot (-8/7) + 8 \quad \stackrel{?}{=} \quad -5 \cdot (-8/7)$$

$$-16/7 + 8 \quad \stackrel{?}{=} \quad 40/7$$

$$-2 \ 2/7 + 8 \quad = \quad 5 \ 5/7 \quad \checkmark$$

Example 2. Solve 10 - 2s = 4s + 9.

To isolate s, we need to

- either add 2s to both sides
- or subtract 4s from both sides.

The choice is yours. Personally, I like to keep the unknown on the left side and eliminate it from the right.

Check:

$$10 - 2 \cdot (1/6) \qquad \stackrel{?}{=} \qquad 4 \cdot (1/6) + 9$$
$$10 - 2/6 \qquad \stackrel{?}{=} \qquad 4/6 + 9$$
$$9 \ 4/6 \qquad = \qquad 9 \ 4/6 \qquad \checkmark$$

1. Solve. Check your solutions (as always!).

a.
$$3x + 2 = 2x - 7$$

b.
$$9y - 2 = 7y + 5$$

2. Solve. Check your solutions (as always!).

a.
$$11 - 2q = 7 - 5q$$

b.
$$6z - 5 = 9 - 2z$$

c.
$$8x - 12 = -1 - 3x$$

d.
$$-2y - 6 = 20 + 6y$$

e.
$$6w - 6.5 = 2w - 1$$

f.
$$5g - 5 = -20 - 2g$$

Combining like terms

Remember, in algebra, a *term* is an expression that consists of numbers, fractions, and/or variables that are <u>multiplied</u>. This means that the expression -2y + 7 + 8y has three terms, separated by the plus signs.

In the expression -2y + 7 + 8y, the terms -2y and 8y are called **like terms** because they have the same variable part (in this case a single y). We can **combine** (add or subtract) like terms.

To do that, it helps to organize the terms in the expression in alphabetical order according to the variable part and write the constant terms last. We get -2y + 8y + 7 (8y - 2y + 7 is correct, too).

Next, we add -2y + 8y and get 6y. So the expression -2y + 7 + 8y simplifies to 6y + 7.

Example 3. Simplify
$$6y - 8 - 9y + 2 - 7y$$
.

First, we organize the expression so that the terms with *y* are written first, followed by the constant terms.

For that purpose, we **view each operation symbol** (+ or -) **in front of the term as the** *sign* **of each term.** In a sense, you can imagine each plus or minus symbol as being "glued" to the term that follows it. Of course the first term, 6*y*, gets a "+" sign.



Why can we do it this way?

Because subtracting a term is the same as adding its opposite. In symbols,

$$6y -8 -9y +2 -7y$$

$$= 6y + (-8) + (-9y) +2 + (-7y).$$

In other words, the expression 6y - 8 - 9y + 2 - 7y is the SUM of the terms 6y, -8, -9y, 2, and -7y.

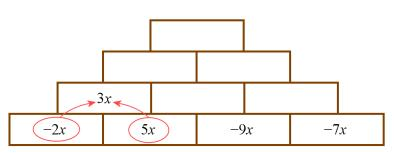
After reordering the terms, the expression becomes 6y - 9y - 7y - 8 + 2.

Now we need to combine the like terms 6y, -9y, and -7y. We do that by finding the sum of their coefficients 6, -9, and -7. Since 6-9-7=-10, we know that 6y-9y-7y=-10y.

Similarly, we combine the two constant terms: -8 + 2 = -6.

Our expression therefore simplifies to -10y - 6.

3. Fill in the pyramid! Add each pair of terms in neighboring blocks and write its sum in the block above it.



4. Organize the expressions so that the variable terms are written first, followed by constant terms.

a.
$$6 + 2x - 3x - 7 + 11$$

b.
$$-s - 12 + 15s + 9 - 7s$$

c.
$$-8 + 5t - 2 - 6t$$

5. Simplify the expressions in the previous exercise.

6. Simplify.

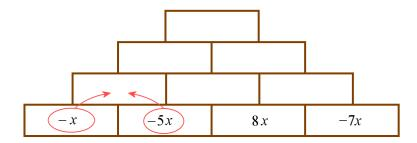
a.
$$5x - 8 - 7x + 1$$

b.
$$-6a - 15a + 9a + 7a$$

$$\mathbf{c.} -8 + 7c - 11c + 8 - c$$

d.
$$10 - 5x - 8x - 9 + x$$

7. Fill in the pyramid! Add each pair of terms in neighboring blocks and write its sum in the block above it.



8. Find what is missing from the sums.

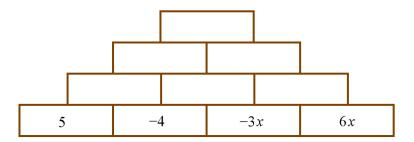
a.
$$8x + 2 + \underline{\hspace{1cm}} = 5x + 8$$

b.
$$5b-2+$$
____ = $2b+7$

$$\mathbf{c.} -2z + \underline{\hspace{1cm}} = 1 - 5z$$

d.
$$-4f+3+$$
____ = $-f-1$

9. Fill in the pyramid! Add each pair of terms in neighboring blocks and write its sum in the block above it.



10. Simplify.

a.
$$0.5y + 1.2y - 0.6y$$
 b. $-1.6y - 1 - y$ **c.** $-0.8k + 3 + 0.9k$

11. A challenge! Solve the equation (-1/2)x - 6 + 8x + 7 - x = 0.

Example 4. One or both sides of an equation may have several terms with the unknown. In that case, we need to combine the like terms (simplify) before continuing with the actual solution.

$$3x+7-5x = 6x+1-5x$$

$$-2x+7 = x+1$$

$$-3x+7 = 1$$

$$-3x = -6$$

$$3x = 6$$

$$x = 2$$

On the left side, combine 3x and -5x. On the right side, combine 6x and -5x.

- **-7**
- · (-1)
- ÷ 3

12. Solve. Check your solutions.

a.
$$6x + 3x + 1 = 9x - 2x - 7$$

b.
$$16y - 4y - 3 = -4y - y$$

$$\mathbf{c.} \qquad -26x + 12x \qquad = \qquad -18x + 8x - 6$$

d.
$$-9h + 4h + 7 = -2 + 5h + 9h + 8h$$

13. Solve. Check your solutions.

a.	2x - 4 - 7x	=	-8x + 5 + 2x
a.	2 <i>X</i> 1 1 <i>X</i>		$0\lambda + 3 + 2\lambda$

b.
$$-6 - 4z - 3z = 5z + 8 - z$$

c.
$$8-2m+5m-8m = 20-m+5m-2m$$

d.
$$-x - x + 2x = 5 - 5x + 9x$$

e.
$$-q + 2q - 5q - 6q = 20 - 7 - 9 + q$$

$$\mathbf{f.} \qquad 9 - s + 7 - 9s \qquad = \qquad 2 - 2s - 11$$